**RELDA** Serrature

## Cam locks Series 400-500 Model 561D RS1

Characteristics:

-mechanical re-programmable lock

-made in brass

-external finish in nickel

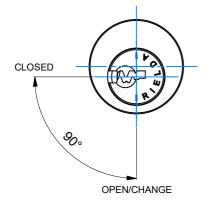
-rotation 90° counter-clockwise

-resistant to opening with method "bumping"

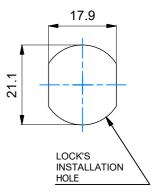
-resistant to opening with picks - "picking"

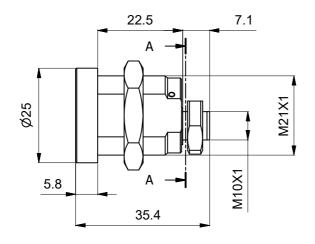
-resistant to drilling

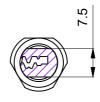












A-A