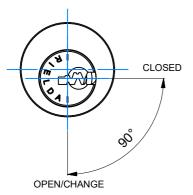
RELDA Serrature

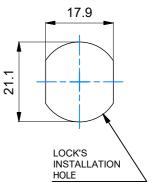
Cam locks Series 400-500 Model 573D RS1

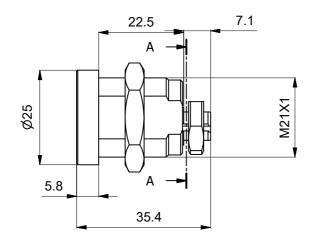
Characteristics: -mechanical re-programmable lock -made in brass -external finish in nickel -rotation 90° clockwise -resistant to opening with method "bumping" -resistant to opening with picks - "picking" -resistant to drilling

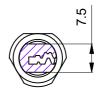












A-A